230SL 250SL 280SL

2018 Parts
Catalog



MILLER'S INCORPORATED

General Information

We are dedicated to providing quality parts and accessories for the Mercedes Benz. All parts listed in this catalog are new, original or the finest reproduction available.

<u>Ordering Information</u> - To be sure you receive the part you want, include the year, model and serial number of your Mercedes. All orders must be pre-paid by check, credit card, or money order. International orders must be prepaid by wire transfer or PayPal. WE DO NOT SHIP OPEN ACCOUNT. There is no minimum order, we appreciate your business.

<u>International Shipments</u> - Shipping, packing and insurance charges on shipments to Hawaii, Alaska and outside the USA will be quoted on receipt of your order. Your order will be shipped after shipping charges have been paid.

<u>Domestic Shipments</u> - All order are shipped by the fastest, most economical method. Please include your street address for UPS or JEDEX shipping. Shipping, packing, and insurance charges will be added to your order based on the actual size and weight of your order. Next Day Air, 2nd Day Air & 3rd Day Air services are available at an additional charge. The minimum shipping charge is \$9.00.

<u>Core Deposit</u> - All cores must be returned prepaid in a REBUILDABLE condition before Core Deposits are refunded. Core Deposits may be avoided by sending the exchange part prepaid with your order.

Return Policy - Any part that is not satisfactory may be returned in new condition in the original packaging within 30 days of purchase for a refund, less 20% restocking charge. Returns must be shipped with a copy of the invoice enclosed. Electrical, electronic, "special order", carpets, interior, convertible tops, floor mats and books/manuals are NO7 RETURNABLE. No credits or refunds will be issued on merchandise without prior approval.

<u>Damaged Shipments</u> - If your order is damaged in shipment, please contact us immediately and save all packing materials. We cannot be responsible for damaged or lost items unless we initiate the claim. *All ship-ments are insured for full replacement value*.

<u>Warranty</u> – All products supplied are of the highest quality and workmanship. Warranty is subject to manufacturer's quarantee and all other liability is waived. We cannot warranty any part installed improperly. Warranty is limited to replacement of defective part and is not extended to any further damage incurred or labor charges.

All prices are subject to change without notice

We are not an authorized Mercedes Benz Dealer

Table of Contents 2305L - 2505L - 2805L

Subject	Page	Subject	Page
RUBBER KITS	6 & 7	FRONT WINDSHIELD	19
ENGINE - GASKET / FILTERS / BELTS	8	ELECTRICIAL - LIGHTING	21
ENGINE - IGNITION / TUNE UP	8	INSTRUMENTS / GAUGES	22
ENGINE - GENERAL	9	ELECTRICAL - OTHER	23
ENGINE - FUEL SYSTEM	10	LIGHT BULB / FUSES	23
ENGINE COOLING / RADIATOR	11	DOORS	23
TRANSMISSION	12	HOOD	25
FRONT AXLE	12	FRONT GRILLE	26
CLUTCH	12	INTERIOR CHROME AND TRIM	27
HUBCAPS / BEAUTY RINGS	13	BUMPERS	26
SUSPENSION - REAR AXLE	13	TRUNK	26
DRIVE SHAFT	13	SUN VISORS	26
SHOCK ABSORBERS	13	EXTERIOR CHROME & TRIM	27
BRAKE PARTS	15	INTERIOR \ CARPET SETS	28
STEERING WHEEL / HORN	17	CONVERTIBLE TOPS	28
MIRRORS	17	HARDTOPS	30
EXHAUST	17	SHEETMETAL / FLOOR PANS	31
HEATING / AIR CONDITIONING	18		
RUBBER	18		



FENDER TRIM

Available for most models from 1971 and up please inquire

69-2000 All 230SL, 250SL, and 280SL - 113 Chassis

WINDSCREENS



86-2074 For all 113 Chassis - 230SL, 250SL & 280SL

SL windscreens reduce drafts and wind noise to enjoy your convertible without the windblown look

230SL 250SL 280SL WOOD SET

This is the real thing we import direct from Germany. The original four piece set is finished and ready to install. The fit, finish and detail on this set is far superior to the copies sold by other suppliers.



Hardtop Hoists & Holders

00-9027 Hardtop Hoist - Manual design with rigid bar, rope and pulley for all 113 and 107 Chassis SL's from 1963 to 1989.



Mercedes SL (1972-1989) on Manual Hoist



00-9029 Hardtop Holder - Aluminum cart design with four casters for a very stable transport. This has been our standard for years. For all 113 and 107 Chassis. (Cover Included)

00-9101 Cloth storage cover for use with hardtop holder 00-9100 or 00-9029 above.

20-0001 Air conditioning for all 113 Chassis




00-2006 Decal Set



81-2015 Ashtray



346 Haynes Manual



RUBBER KIT

The purpose of our rubber kits is to provide the majority of seals used in the restoration or painting of your car, through one easy purchase. The engine grommet kit is sold separately for restoration in the engine compartment. Removable hardtop seals are <u>not</u> included in the kits - but may be purchased separately.

Kit Part Number: 99-2001

Kit Application: 113 Rubber Kit

230SL, 250SL, 280SL

Model Years: 1963 To 1971

<u>Qty</u>	Part Number	<u>Description</u>
1	47-2027	Fuel tank boot
1	67-2002	Front windshield seal
5	69-2017	Rubber insert for chrome (5 meters)
1	72-2043	Door handle pad kit
2	72-2100	Front windshield post seal
1	72-2103L	Rubber door seal - LT.
1	72-2103R	Rubber door seal - RT.
1	75-2007	Convertible lid seal
1	75-2015	Trunk lock rubber seal
1	75-2016	Trunk lid rubber seal
1	72-2101L	Side window seal - LT.
1	72-2101R	Side window seal - RT.
1	77-2019	Front roof frame seal
1	75-2021	Trunk handle base pad
1	81-2009	Outside mirror base pad*
1	81-2010	Outside mirror base pad*
1	77-2020	Soft Top Base Seal
		* Chassis Number Required

^{*} Chassis Number Required

SOFT TOP RUBBER KIT

Kit Part Number: 99-2003

Kit Application: Softop Rubber Kit

230SL, 250SL, 280SL

Model Years: 1963 To 1971

<u>Qty</u>	Part Number	<u>Description</u>
1	77-2019	Front Roof Frame Seal
1	72-2101L	Side Window Seal - L
1	72-2101R	Side Window Seal - R
1	77-2020	Rear Soft Top Frame Seal

HARD TOP RUBBER KIT

Kit Part Number: 99-2002

Kit Application: Hardtop Rubber Kit

230SL, 250SL, 280SL

Model Years: 1963 To 1971

<u>Qty</u>	Part Number	<u>Description</u>
1	77-2019	Front Roof Frame Seal
1	72-2101L	Side Window Seal - L
1	72-2101R	Side Window Seal - R
1	79-2008L	Rear Quarter Glass Seal - L
1	79-2008R	Rear Quarter Glass Seal - R
2	79-2023	Horizontal Quarter Glass Seal
2	79-2024	Vertical Quarter Glass Seal
1	79-2006	Rear Window Glass Seal
1	79-2012	Rear Hardtop Base Seal

ENGINE - GASKETS / SEALS

01-2033 01-2034 01-2037 01-2038 01-2039 01-2049 01-2053 02-0062 05-2074 05-2075 07-2030 09-2003 13-0048 14-2044 18-0060	Engine lower gasket set - 230SL & 250SL Engine head gasket set - 280SL Engine lower gasket set - 280SL Engine head gasket set - 280SL up to engine #10-005301 & 12-0 Engine head gasket set - 280SL from engine #10-005302 & 12-0 Oil pan gasket - 280SL Valve cover gasket - All models Valve cover oil fill cap gasket - All models Valve stem seal kit - 250SL & 280SL Valve stem seal kit - 230SL Gasket - injection pump to crankcase - All models Rubber seal - Air filter canister cover - All models Gasket - thermostat housing to head - All models Manifold gasket - All models Gasket - crankcase to oil filter housing - All models	
	ENGINE - FILTERS	09-2002
07-2018 07-2019 09-2002 09-2031 12-0048B 27-2010 46-2153	Injection pump filter - 230SL & 250SL up to engine #10-000617 Injection pump filter - 250SL from engine #10-000618 & 12-000 Air filter - All models Fuel filter - All models Oil filter kit - All models Transmission filter kit - All models with auto-transmission Power steering filter - All models ENGINE - V - BELTS	0466 & 280SL
20-2104	Alternator halt 220CL 0.5 V 975	12-0048B
20-2104 20-2106 20-2107 20-2108	Alternator belt - 280SL 9.5 X 900 Power steering belt - All models using 12.5 X 750 Air conditioning belt - All models using 12.5 X 1075 ENGINE - IGNITION/TUNE UP	
11-0075 15-2000 11-0082 15-2069 11-0130C 11-0130P 15-2056 15-2057 15-2060	Rotor - 230SL , 250SL & 280SL up to engine #10-004596 & 12 Rotor - 280SL from engine #10-004597 & 12-007230 Condenser - 230SL, 250SL & 280SL up to engine #10-004596 & Condenser - 280SL from engine #10-004597 & 12-007230 Spark plug - Bosch copper core - All models Spark plug - Bosch platinum - All models Distributor cap - 230SL, 250SL & 280SL, with cast iron housing Distributor cap - late 280SL with aluminum housing Points - 230SL up to engine #10-010786 & 12-002990	& 12-007229

15-2061	Points - 230SL from engine #10-010787 & 12-002991 & 250SL & 280SL up to engine #10-004597	
15-2062	Points - 280SL from engine #10-004598 & 12-007230	
15-2063	Points - Late 280SL with Aluminum housing	
15-2066	Distributor - 230SL from engine #10-010787 & 12-0029	91
	250SL & 280SL up to engine #10-004596 &	
15-2067	Distributor - 280SL from engine #10-004597 & 12-0072	
15-2110	Spark plug wire set - Bosch with lifetime warranty - All 1	
54-2150	Ignition coil - 230SL & 250SL	
54-2151	Ignition coil - 280SL (with transistorized ignition)	
54-2154	Plastic moisture shield for ignition	
	ENGINE - HEAD / CAMSHAFT	
01-2025	Cam tower bearing set - standard -230SL, 250SL & 280S engine #10-004596 & 12-00722	-
05-2000	Camshaft - 230SL	
05-2002	Camshaft - 280SL up to engine #10-004596 & 12-00722	
05-2003	Camshaft - 280SL from engine #10-004597 & 12-007230	0
	ENGINE - VALVES	
03-2010	Valve guide - intake standard 14.025 mm to 14.032 mm	- All models
03-2011	Valve guide - intake - 1st oversize - All models	
03-2018	Valve guide - exhaust standard 14.020 mm - 230SL	
03-2020	Valve guide - exhaust standard 15.025 mm - 250SL & 28	80SL
03-2021	Valve guide - exhaust - 1st oversize - 250SL & 280SL	
03-2022	Valve guide - exhaust - 2nd oversize - 250SL & 280SL	
05-0057	Intake valve - 230SL	
05-0060	Exhaust valve - 230SL	
05-2072	Exhaust valve - 250SL & 280SL	PREMIUM WIRE SET
05-2073	Intake valve - 250SL & 280SL	
05-2074	Valve stem seal kit - 250SL & 280SL	
05-2075	Valve stem seal kit - 230SL	
05-2099	Rocker arm - All models	602)
05-2091	Ball stud assembly - 230SL & 250SL	All Bosch Spark plug wire sets have a limited lifetime warranty
05-2092	Ball stud assembly - 280SL	by Robert Bosch Corporation.
	ENGINE - BEARINGS / BUSHINGS	15-2110
03-2060	Main bearing set - standard - 60.00 mm - 230SL	
03-2061	Main bearing set - 1st repair - 59.75 mm - 230SL	
03-2062	Main bearing set - 2nd repair - 59.75 mm - 230SL	
03-2064	Main bearing set - 1st repair - 59.75 mm - 250SL	
03-2066	Main bearing set - standard - 60.00 mm - 280SL	
03-2000	Rod bearing set - 1st repair - 47.75 mm - 230SL	
03 20/1	rea ocaring set 1st repair - 47.75 mm - 2500L	

03-2076 03-2077	Rod bearing set - standard - 48.00mm - 280SL Rod bearing set - 1st repair - 47.75mm - 280SL	
	ENGINE - CRANKSHAFT	
03-0004 03-0029 03-2006 03-2015 03-2041	Crank gear - All models Rear crank seal - 230SL & 250SL Crank seal spacer 20mm wide, 35.75mm I.D All Ring gear - 140 teeth - All models Connecting rod nut - 230SL up to engine #10-0108	233 & 12-003010
	ENGINE - TIMING CHAIN / GEARS /	RAILS
05-0001 05-0002 05-0003 05-0045 05-2019	Sliding rail - short - 86.00mm - All models Sliding rail - long - 160.00mm - All models Camshaft gear - All models Timing chain Tensioner idler sprocket - All models Brass bearing - to intermediate gear shaft - All models	
05-2023	Timing chain - All models	
05-2024 05-2035 05-2040 05-2062	Timing chain master link - All models Timing chain guide pivot pin - All models Timing chain Tensioner - All models Idler sprocket - All models	
	ENGINE - GENERAL	
01-2005 01-2006 01-2062 01-2063 02-0061 02-0062 09-2026 18-0037 18-2001 18-2002 18-2062 68-2001	Oil drain plug - 14mm Oil drain plug - 12mm Breather hose - top valve cover - 230SL Breather hose - top valve cover - 250SL &280SL Oil cap with gasket - All models Oil cap gasket - All models Rubber intake hose - from air cleaner to manifold - Oil pressure relief valve at main oil gallery - All m Oil pump - 230SL & 250SL up to engine #10-0011 Oil pump - 250SL from engine #10-001176 & 12-0 Oil cooler - 280SL Fire wall rubber grommet kit	odels 75 & 12-001035
FUEL SYSTEM - INJECTION		
07-2021 07-2030 07-2045 07-2046 09-2031	Thermostat - injection pump - 250SL & 280SL Gasket - injection pump to crankcase - All models Injection nozzle - All models Seal ring for injection nozzle - All models Fuel filter - All models	

20-2076	Thermostat time switch - All models	
	FUEL SYSTEM - GAS TANK / FUEL PUMP	
31-0003	Gas tank sending unit seal ring - All models	47-2012
31-0042A	Gas cap - locking - non vented	
31-0042B	Gas cap - locking - non vented - original with MBZ	
31-0042C	Gas cap - non locking - non vented - with MBZ star	
31-0043	Gas cap - locking - VENTED - original with MBZ	star
47-2000	Gas tank - 230SL	
47-2001	Gas tank - 250SL & 280SL	
47-2012	Gas tank drain plug w/fuel filter	
47-2015	Gas tank sending unit - 250SL, 280SL	
47-2027	Rubber gas tank fill tube boot	
47-2050	Electric fuel pump	
47-2082	Mounting bracket for fuel pump	
47-2085	Rubber fuel line (tank to pump) 275mm	PRESIDENT
47-2086	Fuel hose with fitted end at fuel pump	31-0042B
47-2095	Fuel pump mount (rubber stud)	31-00 -12D
	RADIATOR / COOLING	
13-0003	Expansion tank cap	
13-0048	Gasket - thermostat housing to head - All models	
20-0023	Water pump gasket - between pump & aluminum h	ousing - All models
20-2001	Water pump (long -3 hole mount) - 230SL without	
20-2002	Water pump (short-4 hole mount) - 230SL with vise	
	& 280SL from engine #10-000433 & 12-000706	

20-0023	Water pump gasket - between pump & aluminum housing - All models
20-2001	Water pump (long -3 hole mount) - 230SL without viscous fan clutch
20-2002	Water pump (short-4 hole mount) - 230SL with viscous fan clutch & 250SL
	& 280SL from engine #10-000433 & 12-000706
20-2003	Water pump (long-4 hole mount) - 280SL up to eng. #10-000432 & 12-000705
20-2025	Water pump housing - All models
20-2029	Gasket - water pump housing to block - All models
20-2060	Thermostat - 79 degree centigrade - All models
20-2063	O-ring thermostat to cover to case
20-2069	By-pass hose - 230SL
20-2070	By-pass hose - 250SL
20-2075	Auxiliary fan switch - All models
20-2102	Viscous fan clutch - All models
50-2025	Radiator hose - upper - All models
50-2026	Radiator hose - lower - 230SL
50-2027	Radiator hose - lower - 250SL & 280SL
50-2040	Radiator hose - 90 degree hose from bottom of expansion tank
50-2041	Radiator hose - radiator to expansion tank - All models
50-2042	Hose clamp - for radiator to expansion tank hose - All models

CLUTCH

03-0025 25-0001 25-0047 25-2011 25-2012 25-2015	Pilot bearing - all models with standard transmission Rubber boot for clutch release arm (on transmission) Spring clip - clutch release yoke to release body - All models Clutch pressure plate - 230SL & 250SL Clutch pressure plate - 280SL Clutch disc - 230SL, 250SL & 280SL
25-2040 25-2041	Clutch release bearing - 230SL & 250SL Clutch release bearing - 280SL
25-2042	Clutch release bearing w/collar for HEAVY DUTY clutch - 230SL & 250SL
25-2050	Clutch slave cylinder - 1" diameter - 230SL & 250SL
25-2051 29-2050	Clutch slave cylinder - 15/16" diameter - 280SL Clutch master cylinder - 250SL
29-2050	Clutch master cylinder - 280SL Clutch master cylinder - 280SL
29-2052	Clutch master cylinder - 230SL
29-2082	Rubber hose - metal line to slave cylinder - 230SL
	TRANSMISSION - MANUAL
14-0005	Rear motor mount (transmission mount) - All models
17-0017	Shift lever bushing (tube to transmission)
17-0056	Shift lever bushing (base to lever)
17-0065	Shift lever bushing (lever to tube)
17-0072A 17-0072B	Shift knob - standard transmission - Ivory Shift knob - standard transmission - Black
26-2001	Gasket set - standard transmission - 230SL & 250SL
26-2044	Synchronizer ring - All models
26-2086	Nylon bushing insert - 230SL up to chassis #014258
26-2089	Rubber shift boot
	27-2022 TRANSMISSION - AUTOMATIC
26-2003	Automatic transmission gasket set - All models
27-2010	Transmission filter kit
27-2012 27-2022	Shift linkage bushing Plastic shift pattern insert for gearshift on auto transmission
27-2022	Shift knob - Black
27-2027	Front seal
27-2082	Transmission cooling hose - All models
	FRONT AXLE
21-0070	Tie rod end (right hand thread) - All models
21 0071	T' 1 1/1 C 1 1/1 1) A 11 1 1

Tie rod end (left hand thread) - All models

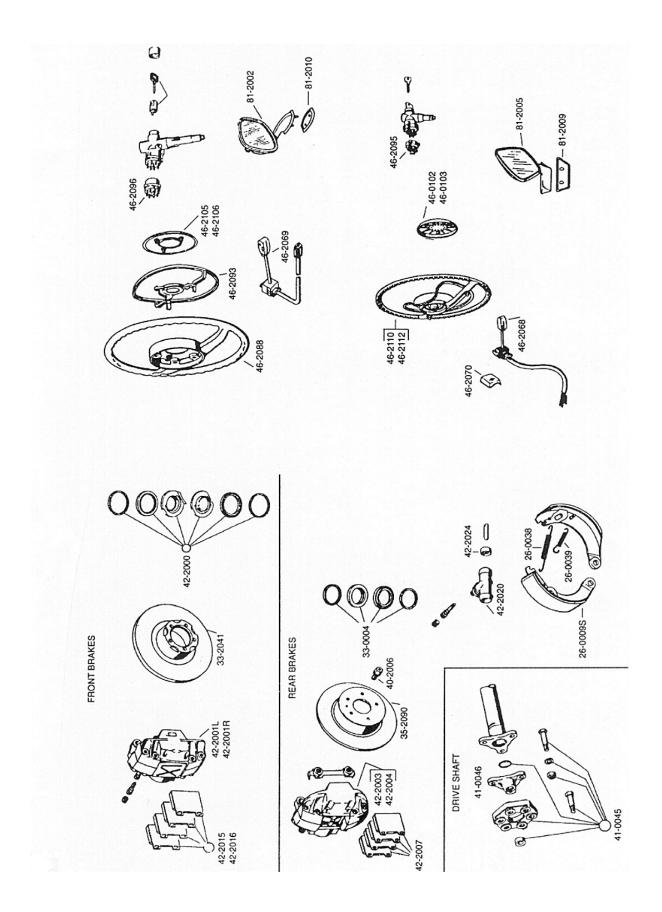
Tie rod assembly - All models

21-0071

30-2085

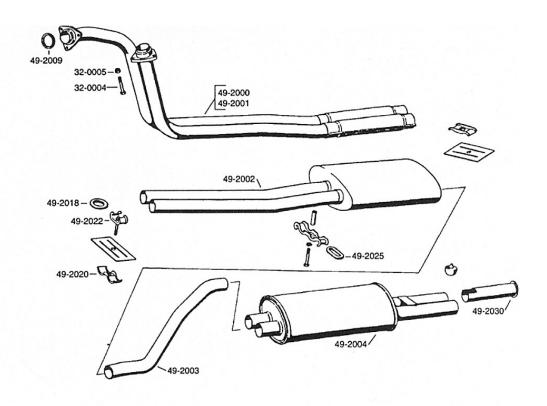
27-2010

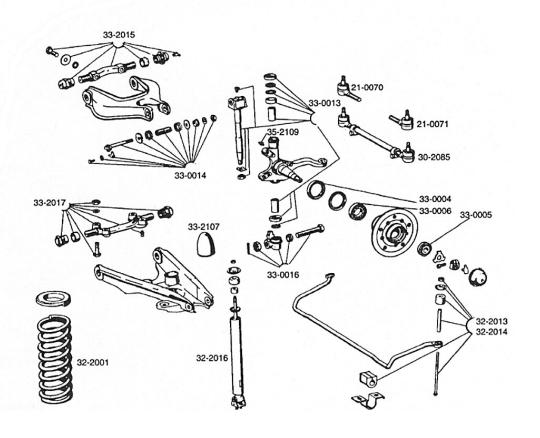
32-2013	Torsion bar kit - 230SL & 250SL up to chassis #005164
32-2014	Torsion bar kit - 250SL & 250SL up to chassis #005164 Torsion bar kit - 250SL from chassis #005165 & 280SL
33-0004	Front wheel bearing grease seal - All models
33-0005	Front wheel bearing - outer - All models
33-0006	Front wheel bearing - inner - All models
33-0013	King pin kit - either side - All models
33-0014	Upper control arm kit - outer - either side - All models
33-0016	Lower control arm kit - outer -either side - All models
33-2001	Front sub-frame mount kit - All models
33-2015	Upper control arm kit - inner - either side - All models
33-2017	Lower control arm kit - inner - either side - All models
33-2107	Lower control arm rubber bumper - All models
	•
	REAR AXLE
22-0065	Rear axle boot - solid with mount kit - All models
22-0068S	Rear axle boot - split with mount kit - All models
32-2034	Spring kit - for replacement of hydro compensator - All models
35-2010	Rear wheel bearing seal kit - without bearing - All models
35-2039	Pinion seal - All models
35-2111	Rubber mount - rear axle support - All models
35-2121	Rubber bushing - trailing arm to rear axle housing - All models
35-2159	Rubber bushing - between front of training arm chassis - All models
42-2040	Rear axle seal - inner - All models
42-2042	Rear axle seal - outer - All models
	DDIVE CHAET
	DRIVE SHAFT
41-0031	Drive shaft - U-joint cross - 230SL & 250SL up to chassis #002524
41-0040	Drive shaft - center support rubber mount
41-0040A	Drive shaft - center support bearing - All models
41-0045	Flex disc repair kit - All models
	HUBCAPS / BEAUTY RIMS / WHEELS
23-0012	Hubcap - unpainted - original
40-2007	Wheel lug bolt - Magnesium wheel - All models
40-2010	Hubcap- 14" unpainted with clips - 280SL from chassis #000045 40-2010
40-2013	Solid chrome beauty rim - 14" - original
40-2020	Solid chrome beauty rim - 14" set of 4 - reproduction
	SHOCK ABSORBERS
32-2016	Front shock absorbers - Bilstein
32-2045	Rear shock absorbers – Bilstein
22 20 10	Shoth dissolvers Shisten
	40-2020
	10 2020



BRAKES - FRONT AXLE

33-2040 33-2041 42-2000 42-2001L 42-2001R 42-2015 42-2016 42-2017 42-2019 42-2076	Front brake disc - 230SL Front brake disc - 250SL & 280SL Front brake caliper repair kit - All models using ATE calipers Front brake caliper - driver side - All models Front brake caliper - passenger side - All models Front brake caliper repair kit - All models using Girling calipers Front brake pad set - large pad - 230SL with Girling calipers Front brake pad set - small pad - 230SL, 250SL & 280SL using ATE calipers Front brake caliper lock plate Caliper bleeder valve rubber cap (front or rear) - All models Front rubber brake hose -either side - All models
	BRAKES - REAR AXLE
26-0009S 26-0039 27-0050 27-0051 35-2090 42-2003 42-2007 42-2009 42-2020 42-2024 42-2030 42-2032	Rear brake shoe set 230SL (\$200.00 core deposit) Rear brake shoe spring - small - 230SL Rear brake hose - driver side - All models Rear brake hose - passenger side - All models Rear brake disc - 250SL & 280SL Rear brake caliper - driver side - 250SL & 280SL Rear brake caliper - passenger side - 250SL & 280SL Rear brake pad set - 250SL & 280SL Rear brake caliper repair kit - 250SL & 280SL Rear wheel cylinder - 230SL Rear wheel cylinder repair kit - 230SL Emergency brake shoe kit - 250SL & 280SL Rear brake caliper lock plate - 250SL & 280SL
	BRAKES - LINES / SYSTEM
27-0038 42-2008 42-2011 42-2012 42-2013 42-2010 42-2054 42-2100 42-2101	U-shaped spring clip for rubber brake hose - All models Rubber boot on brake lever - All models Master brake cylinder - 230SL Master brake cylinder 250SL up to chassis #002979 Master brake cylinder - 250SL & 280SL from chassis #002980 Brake fluid reservoir mount kit - 230SL Power brake booster vacuum line - per meter - All Except Late 280SL Power brake booster - 230SL, 250SL & 280SL up chassis #006618 Power brake booster - 280SL from chassis #006619





STEERING WHEEL / HORN

46-0090 46-0101 46-0102 46-0103 46-0104 46-2001 46-2087 46-2088 46-2093 46-2104 46-2105 46-2106 46-2113	Idler arm repair kit - 230SL, 250SL & 280SL up to chassis #00001 Steering wheel - ivory - with horn ring - 230SL up to chassis #0106 Hub pad - ivory - w/connection sleeves - 230SL & 250SL up to che Hub pad - black - w/connection sleeves - 230SL & 250SL up to che Connection sleeve - hub pad to steering wheel - 230SL & 250SL up to che Connection sleeve - hub pad to steering wheel - 230SL & 250SL up to che Connection sleeve - hub pad to steering wheel - 230SL & 250SL up to che Connection sleeve - Rebuilt (Core deposit \$200) Drag link Steering wheel - ivory - 250SL from chassis #002980 & 280SL Steering wheel - black - 250SL from chassis #002980 & 280SL Horn ring - 250SL from chassis #002980 & 280SL Mercedes badge - center of steering wheel - 250SL from chassis #002 Hub pad - ivory - w/connection sleeves - 250SL from chassis #002 Steering wheel - ivory - with horn ring - 230SL from chassis #0106	610 assis #002979 assis #002979 p to CH #002979 002980 & 280SL 980 & 280SL
	250SL up to chassis #002979	46-2001
46-2124 46-2140	Idler arm repair kit - 280SL from chassis #000019 Steering shock absorber	
	EXHAUST	
49-2000	Front exhaust pipe - 230SL up to chassis #013864	
49-2001	Front exhaust pipe - 230SL from chassis #013865 & 250SL & 280	SL
49-2002	Center pipe with resonator	
49-2003	Connecting pipe from center resonator to rear muffler	
49-2004	Rear muffler	
32-0004	Front exhaust pipe to manifold bolt	
32-0005	Front exhaust pipe to manifold nut	
49-2009	Front exhaust pipe to manifold seal ring	
49-2018	Center pipe with resonator rubber mount ring	46-2105
49-2025	Rear muffler rubber mount rings	
49-2030	Chrome exhaust extension	
	MIRRORS	
46-0004	Outside mirror glass - 230SL & 250SL up to chassis #002981	
46-0005	Outside mirror ring - 230SL & 250SL up to chassis #002981	©
81-2001	Inside rear view mirror assembly - black - All models	81-2005
81-2002	Outside mirror assembly - driver side - 230SL & 250SL up to chas	
81-2003	Outside mirror assembly - passenger side - 230SL & 250SL up to o	
81-2004	Outside mirror assembly - passenger side - 250SL from chassis #0	
81-2005	J 1 U	
81-2007	,	
81-2008	Outside mirror glass - 250SL from chassis #002982 & 280SL	
81-2009	Outside mirror rubber base pad - 250SL from chassis #002982 & 2	80SL
81-2010	Outside mirror rubber base pad - 230SL & 250SL up to chassis #00	

HEATER / AIR CONDITIONING

83-2026L 83-2035	Heat system air intake - flap driver side - All models Heater air cleaner intake filter	83-2020LA
83-2036	Heater lever replacement kit - All models	83-2020LA
83-2037	Heater lever (red color) - 250SL from chassis #002980 & 280SL	
83-2038	Heater lever (blue color) - 250SL from chassis #002980 & 280SL	,
83-2039	Heater lever (smoke color) - 250SL from chassis #002980 & 280SL	
83-2040	Inner control wire cable - 485mm long	
83-2042	Rubber plug for heater valve access hole in fire wall	





83-2036

ACCELERATION CONTROL

07-2114 30-0019 30-2004	Brass bushing - accelerator linkage at aluminum bracket - All Rubber dampening ring on accelerator rod - All models Accelerator pedal (reproduction) - All models	models
	RUBBER - WEATHER STRIP SEALS	30-2004
67-2002 72-2100 72-2101L	Front windshield glass rubber seal Front windshield pillar post seal - either side Side window glass seal - driver side	
72-2101R 72-2102	Side window glass seal - passenger side Front windshield pillar post seal reproduction (Set for both side	des)
72-2103L 72-2103R 75-2007	Door seal - driver side Door seal - passenger side Convertible top cover lid seal	
75-2016 77-2019 77-2020	Trunk lid seal Front roof frame seal Rear soft top frame seal	72-2102
79-2006 79-2008L	Rear window glass seal Rear quarter glass seal - driver side	
79-2008R 79-2012 79-2023	Rear quarter glass seal - passenger side Rear hard top base to body seal Weather strip for quarter glass - horizontal post	
79-2023 79-2024 83-2030	Weather strip for quarter glass - nortzontal post Weather strip for quarter glass - vertical post Fresh air flap on cowl seal	

RUBBER - OTHER

26-2089	Rubber shift boot - standard transmission	
29-2007	Brake or clutch pedal pad	
42-2008	Rubber boot on hand brake lever	
46-2070	Turn signal switch rubber boot - 230SL & 250SL up to chassis #002979	
46-2071	Turn signal switch rubber boot - 250SL from chassis #002980 & 280SL	
47-2027	Fuel tank fill tube rubber boot	
68-2052	Rubber trunk mat (large - driver side)	
	230SL from chassis #007205, 250SL & 280SL	
68-2053	Rubber trunk mat (small - passenger side)	
	230SL from chassis #007205, 250SL & 280SL	
68-2057L	Door sill rubber mat - driver side - black	
68-2057R	Door sill rubber mat - passenger side - black	7
69-2017	Rubber insert for exterior chrome trim - per meter	
72-2043	Rubber door handle pad set	4
75-2015	Trunk lock base seal	
75-2021	Trunk handle base seal	
75-2022	Trunk lid rubber bumper 69-201	7
81-2009	Outside mirror base pad - 250SL from chassis #002981 & 280SL	
81-2010	Outside mirror base pad - 230SL & 250SL up to chassis #002981	
,	FRONT WINDSHIELD & WIPER / WASHER	
47-0180	Windshield washer reservoir	
47-0187	Windshield washer hose	н
67-2002	Front windshield glass seal	4
67-2003	Aluminum windshield seal frame - driver half	
67-2004	Aluminum windshield seal frame - passenger side	
72-2102	Front windshield pillar post seal - driver or passenger	
82-2026L	Windshield wiper arm - driver side 72-2043	
82-2026R	Windshield wiper arm - passenger side	
82-2028	Windshield wiper blade assembly	
82-2029	Windshield wiper rubber refill - 230SL, 250SL 280SL up to chassis #001199	
82-2030	Windshield wiper rubber refill - 280SL from chassis #001200	
86-2110	Windshield washer pump	
86-2111	Windshield washer chrome spray nozzle	
86-2112	Windshield washer chrome spray nozzle mount clip	
86-2113	Windshield washer chrome spray nozzle connector	
	• •	
	GLASS	
67-2001	Windshield Glass - Mercedes Original - Tinted	
67-2020	Windshield Glass - Aftermarket - Tinted	
72-2070L	Door window glass - clear - driver side	
72-2070R	Door window glass - clear - passenger side	
72-2071L	Door window glass - tinted - driver side	
72-2071R	Door window glass - tinted - passenger side	



ELECTRICAL LIGHTING - HEADLIGHT

82-2060 82-2062 82-2063 82-2066 82-2067 82-2068 82-2069 82-2070 82-2072 82-2079	Headlight assembly (European) does not include rim - All models Headlight assembly (USA)- 230SL, 250SL & 280SL up to chassis #005607 Headlight rim (USA) - 230SL, 250SL & 280SL up to chassis #005607 Headlight rim (USA) - 280SL from chassis #005608 to chassis #011947 Headlight assembly (USA) - 280SL from chassis #011948 Headlight rim (USA) - 280SL from chassis #011948 Headlight lens (European) - All models Headlight lens seal (European) - All models Inner headlight body (less lens) for sealed beam light - All models		
	ELECTRICAL LIGHTING - TAIL LIGHT		
82-2093L	Tail light assembly with amber lens - driver side - All models		
82-2093R	Tail light assembly with amber lens - passenger side - All models		
82-2094L	Tail light lens rubber seal - driver side - 230SL, 250SL & 280SL		
	up to chassis #011040		
82-2094R	Tail light lens rubber seal - passenger side – 230SL, 250SL & 280SL up to chassis #011040		
82-2095L	Tail light lens seal - driver side - 280SL from chassis #011041		
82-2095R	Tail light lens seal - passenger - 280SL from chassis #011041		
82-2096L	Tail light Reflector - driver side - Early 230SL 250SL 280SL		
82-2096R	Tail light Reflector - passenger side - Early 230SL 250SL 280SL		
82-2097L	Tail Light Lens (All Red) - driver side - lens only		
82-2097R	Tail Light Lens (All Red) - passenger side - lens only		
82-2099L	Tail light lens - amber - driver side - 280SL from chassis #011041		
82-2099R	Tail light lens - amber - passenger side - 280SL from chassis #011041		
SIDE REFLECTORS & LIGHTS			
82-2080L	Side reflector - Amber - front driver side		
	- 250SL from chassis #015585 & 280SL up to chassis #011947		
82-2080R	Side reflector - Amber - front passenger side		
	- 250SL from chassis #015585 & 280SL up to chassis #011947		
82-2081L	Side marker lamp assembly - Amber - front driver side - 280SL from chassis #011948		
82-2081R	Side marker lamp assembly - Amber - front passenger side		
02 200111	- 280SL up to chassis #011948		
82-2082L	Side reflector - Red - rear driver side		
	- 250SL from chassis #015585 & 280SL up to chassis #011947		
82-2082R	Side reflector - Red - rear passenger side		
	- 250SL from chassis #015585 & 280SL up to chassis #011947		
82-2083L	Side marker lamp assembly - Red - rear driver side		
	- 280SL from chassis #011948		

82-2083R	Side marker lamp assembly - Red - rear passenger side - 280SL from chassis #011948	
82-2084	Side marker lens - front - Amber - either side	
82-2085	- 280SL from chassis #011948 Side marker lens - rear - Red - either side - 280SL from chassis #011948	
	ELECTRICAL LIGHTING - OTHER	
82-2045	Glove box light assembly - All models	
82-2048 82-2090	Interior light assembly License plate light assembly - either side - All models	
ELECTRICAL - SWITCHES / KNOBS		
46-2068 46-2069 46-2095 46-2096 54-2055 54-2056 82-2004	Turn signal switch - 230SL & 250SL up to chassis # 002979 Turn signal switch - 250SL from chassis # 002980 & 280SL Ignition switch - 230SL & 250SL up to chassis #002979 Ignition switch - 250SL from chassis #002980 & 280SL Headlight switch knob - All models Chrome headlight switch bezel - All models Heater fan switch knob with chrome ring - All models	
	ELECTRICAL - RELAYS 54-2128	
54-2128	Relay - 4 pole: fan, fuel mix, A/C, power windows, EGR, fuel pump, ignition, - 230SL, 250SL & 280SL from chassis #011948	
54-2130	Turn signal flasher relay - 230SL, 250SL & 280SL up to chassis #005607	
ELECTRICAL - INSTRUMENTS / GAUGES		
54-2103 54-2109 54-2116 54-2125 54-2135 54-2136 54-2137	Water temperature gauge - Fahrenheit - All models Instrument cluster base to dash seal - All models Speedometer or tachometer base to dash seal - All models Clock - All models Speedometer cable - manual transmission Speedometer cable - automatic transmission Tachometer cable - All models	
15-0056 15-2001 15-2015 54-2170	ELECTRICAL - STARTER / ALTERNATOR Alternator adjusting rod kit - 280SL Starter motor - rebuilt - All models (\$100.00 core deposit) Alternator - rebuilt - All models (\$50.00 core deposit) Voltage regulator - All models	

ELECTRICAL - OTHER

11-0000	Radio antenna - front mounting - manual - All models
15-2016	Alternator wiring harness for part number 15-2015
54-0050	Bosch Reproduction of Original Horns - Pair
54-2003A	Battery top frame without washer bottle bracket - All models
54-2005	Battery hold down bolt - All models
54-2051	Fuse box cover - All models
54-2142	Signal horn (low pitch) - All models - Bosch Replacement
54-2143	Signal horn (high pitch) - All models - Bosch Replace-
ment	
54-2150	Ignition coil - 230SL & 250SL
54-2151	Ignition coil - 280SL (transistorized ignition)
54-2160	Ballast resistor (0.6 ohm - silver bracket) - 280SL
54-2161	Ballast resistor (0.4 ohm - blue bracket) - 280SL
62-2041	Battery tray - All models
68-2111	Radio Speaker
82-0062	Cigar lighter spiral - All model



54-0050

54-2003A

ELECTRICAL - BULBS / FUSES - ALL MODELS

11-0008A	Fuse - 8 amp
11-0016A	Fuse - 16 amp
47-0203	Heater fan switch knob light bulb
47-0203	Instrument light bulb - All models including clock
47-0205	Trunk light bulb
47-0210	License plate light bulb
47-0215	Interior light assembly light bulb / Glove box light bulb
82-0085	Head light bulb- USA sealed beam

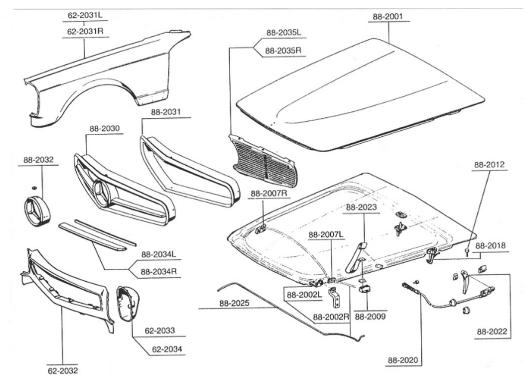
DOORS

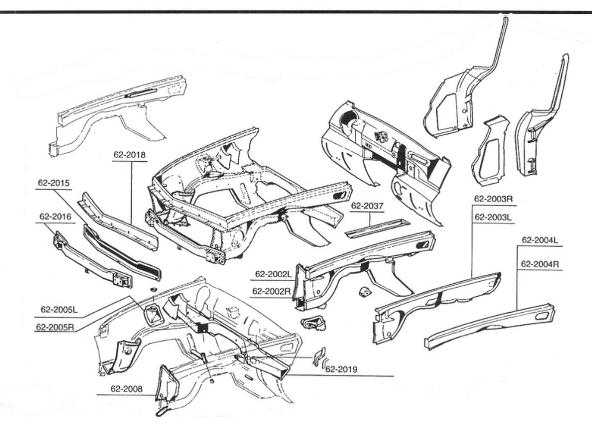


68-2111

72-2007

42-0029	Door lock cover chrome tab 230SL & 250SL up to chassis #002979
42-0102	Door window felt strips
72-0029	Screws for door lock escutcheon 230SL & 250SL up to chassis #002979
72-2007	Door retainer (mounted on door) - All models
72-2034L	Interior door handle - driver side
	- 250SL from chassis #002980 & 280SL
72-2034R	Interior door handle - passenger side - 250SL from chassis #002980 & 280SL
72-2036	Interior door handle chrome base plastic cover
	- 230SL & 250SL up to chassis #002979
72-2037L	Interior door handle plastic cover - driver side
	-250SL from chassis #002980 & 280SL
72-2037R	Interior door handle plastic cover - passenger side
	- 250SL from chassis #002980 & 280SL





72-2040L	Outside door handle with lock & keys - driver side	
	- 230SL & 250SL up to chassis #002979	
72-2040R	Outside door handle with lock & keys - passenger side	
	- 230SL & 250SL up to chassis #002979	
72-2041L	Outside door handle with lock & keys - driver side	
	- 250SL from chassis #002979 & 280SL to chassis #010355	
72-2041R	Outside door handle with lock & keys - passenger side	
	- 250SL from chassis #002979 & 280SL up to chassis #010355	
72-2042L	Outside door handle with lock & keys - driver side - 280SL From #010356	
72-2042R	Outside door handle with lock & keys - passenger side - 280SL From #010356	
72-2043	Rubber door handle pad set - set of 4 - reproduction	
72-2056L	Window lifter mechanism - driver side - All models	
72-2056R	Window lifter mechanism - passenger side - All models	
72-2060	Window lifter repair kit - All models	
72-2072	Interior door lock lever - 250SL from chassis #002980 & 280SL	
72-2081	Window felt mount clip - inside	
72-2082	Window felt mount clip - outside	
72-2085	Window crank handle - All models 72-2042L	
72-2086	Window crank handle pad - black - All models	
72-2096L	Chrome molding inside top of door - driver side - All models	

Chrome molding inside top of door - passenger side - All models

Mounting clip for molding on outside top of door - All models

HOOD - ALL MODELS

46-0022	Hood badge
50-0028	Rubber hood bumper set - rear - 3 piece set
88-2001	Front hood
88-2002L	Hood mount hinge - hood mount - driver side
88-2002R	Hood mount hinge - hood mount - passenger side
88-2003L	Hood mount hinge - body mount - driver side
88-2003R	Hood mount hinge - body mount - passenger side
88-2007L	Plastic hood torsion bar base plate - driver side
88-2007R	Plastic hood torsion bar base plate - passenger side
88-2008	Hood catch - upper part
88-2009	Plastic hood torsion bar support base plate
88-2012	Hood bumper - closed position
88-2018	Hood safety catch
88-2020	Hood release cable
88-2022	Hood release handle
88-2023	Hood retaining strap
88-2025	Hood torsion bar

Rubber door seal - driver side

Rubber door seal - passenger side

72-2072

Page 25

72-2096R

72-2103L

72-2103R

72-2118

FRONT GRILLE - ALL MODELS

88-2030	Complete grille assembly – original
88-2031	Outer grille shell - original
88-2032	Center star and barrel assembly
88-2034L	Grille wing - driver side
88-2034R	Grille wing - passenger side
88-2035L	Grille screen - driver side
88-2035R	Grille screen - passenger side



81-2020

TRUNK

75-2014	Trunk lock with keys - 230SL,	250SL & 280SL up to ch	nassis #010355
75-2015	Trunk lock rubber base seal		
75-2016	Trunk lid rubber seal		
75-2017	Trunk lid star		
75-2020	Trunk lid handle		
75-2021	Trunk handle rubber base seal		
75-2022	Trunk lid rubber bumper	(i)	
81-2018	Trunk emblem "230SL"	75-2020	
81-2020	Trunk emblem "280SL"		
81-2021	Trunk emblem "Automatic"		75 2017
81-2022	Trunk emblem retaining clip		75-2017
81-2023	Trunk emblem washer		

BUMPERS

88-2010	Front bumper - driver side half - All models
88-2011	Front bumper - passenger side half - All models
88-2013	Front bumper joint cover - All models
88-2014	Front bumper mounting bracket - either side - All models
88-2015	Rear bumper - driver side half - All models
88-2016	Rear bumper - passenger side half - All models
88-2019L	Front bumper guard - driver side - 250SL & 280SL
88-2019R	Front bumper guard - passenger side - 250SL & 280SL
88-2021	Bumper guard underlay set - 250SL & 280SL
88-2040	Rear bumper guard - either side - 250SL & 280SL
88-2100	Front Bumper - Both sides and center joint cover - Reproduction s



88-2100

SUNVISORS

(20
or)
or)
or)
or)
(

INTERIOR WOOD

68-2112	Wood radio speaker cover - Original, finished
68-2115	Wood molding on top of dash – two piece set - Original. finished
91-2040	Wood center console box - Original, finished
68-2116	Four piece set of Original, Finished wood set (2 dash, speaker &console)
68-2117	Right Hand Drive Wood molding-top of dash – two piece set - Original. finished



68-2112



91-2040

INTERIOR TRIM

68-2055L	Door entrance molding - outside of door sill - driver side - All models
68-2055R	Door entrance molding - outside of door sill - passenger side - All models
68-2056L	Door entrance molding - inside of door sill - driver side - All models
68-2056R	Door entrance molding - inside of door sill - passenger side - All models
68-2091	Glove box door lock with keys - 230SL, 250SL & 280SL up to chassis #010355
68-2129	Chrome ring around ignition switch - 230SL & 250Sl up to chassis #002979
68-2130	Chrome ring around ignition switch - 250SL from chassis #002980 & 280SL
91-2025	Seat adjustment lever knob - black - 230SL

EXTERIOR CHROME / TRIM - ALL MODELS

69-2000	Chrome fender trim around wheel opening - All models
69-2015L	Chrome strip on rear quarter panel - driver side
69-2015R	Chrome strip on rear quarter panel - passenger side
69-2017L	Chrome strip on front fender - driver side
69-2017R	Chrome strip on front fender - passenger side
69-2017	Rubber insert for all chrome strips - per meter
69-2018L	Aluminum trim strip on front fender - driver side
69-2018R	Aluminum trim strip on front fender - passenger side
69-2019L	Aluminum molding on rear quarter panel - driver side
69-2019R	Aluminum molding on rear quarter panel - passenger side
69-2023L	Chrome molding below trunk lid - driver side
69-2023R	Chrome molding below trunk lid - passenger side
69-2024L	Chrome strip for rear fender - driver side
69-2024R	Chrome strip for rear fender - passenger side
72-2119L	Aluminum molding on door - driver side
72-2119R	Aluminum molding on door - passenger side
72-2123L	Chrome trim strip on door - driver side
72-2123R	Chrome trim strip on door - passenger side

INTERIOR UPHOLSTERY - LEATHER

Our Mercedes Benz interiors are carefully hand crafted to ensure exact duplication of the original.

91-2001	Front seat cover - includes seat bottom & backrest
91-2002	Headrest cover

Leather is also available in bulk by the hide or half hide.

INTERIOR UPHOLSTERY - MB TEX VINYL

91-2007	Front seat cover - includes seat bottom & backrest
91-2008	Door panel kit
91-2009	Headrest cover

MB TEX vinyl is also available by the yard

INTERIOR UPHOLSTERY - SEAT CUSHIONS - ORIGINAL

91-2004L	Seat bottom cushion - driver side - All models
91-2004R	Seat bottom cushion - passenger side - All models
91-2010	Seat backrest cushion - either side - All models

CARPET SETS - COMPLETE - CUSTOM MADE

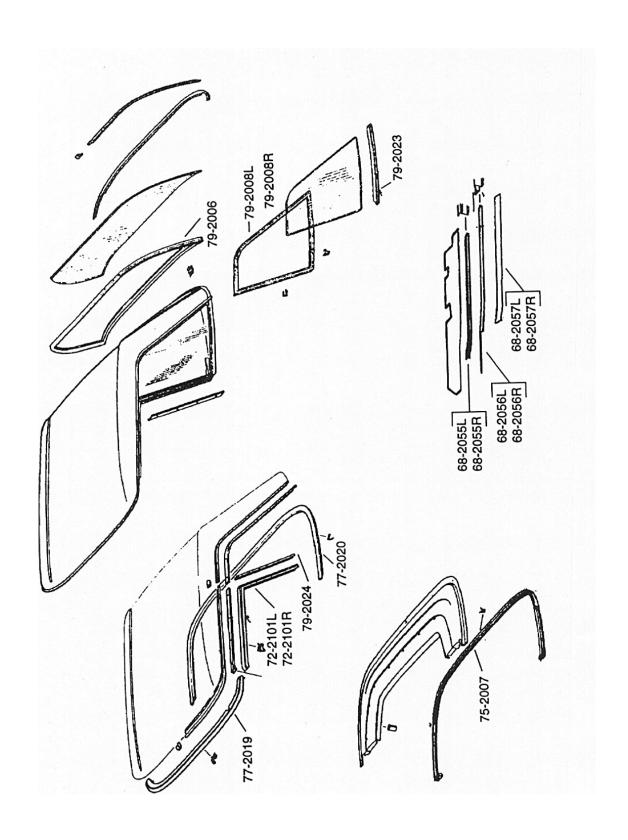
68-2040	Original German square weave carpet, bound in matching color.
	Colors: red, tan, beige, charcoal, blue, & brown
68-2042	Original German two tone loop carpet, bound in matching color.
	Colors: red, tan, brown, charcoal, blue, & brown

All carpet sets include the pieces for the seat backs.

CONVERTIBLE TOP - ALL MODELS

All convertible tops are custom made with hand rolled edges. Custom colors are available at an additional cost. All canvas tops have the original tan, German lining on the underside.

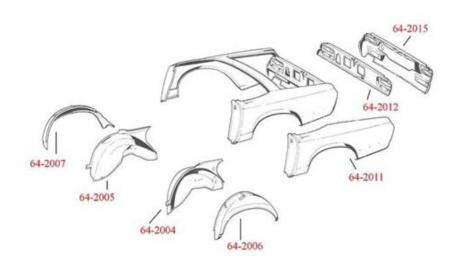
44-0053B	Convertible top frame bow drill material - original - per yard
69-2006L	Chrome convertible top frame end cover - driver side
69-2006R	Chrome convertible top frame end cover - passenger side
72-2101L	Side window glass seal - driver side
72-2101R	Side window glass seal - passenger side.
75-2007	Convertible top cover lid seal
77-0059	Convertible top side tension cable - either side



77-2014 77-2114 77-2019 77-2020	Original German canvas - Colors: tan, black, brown, and navy blue Sonnendeck canvas - Colors: tan, black, brown, and navy blue Front roof frame rubber seal Rear soft top frame rubber seal
	HARDTOP - ALL MODELS
00-9027 00-9029 72-2101L 72-2101R 77-2019 77-2031 79-2005 79-2006 79-2008L 79-2008R 79-2012 79-2017 79-2023 79-2024 79-2034	Hardtop hoist Hardtop holder with cover - All models Side window glass seal - driver side Side window glass seal - passenger side Front roof frame seal Front handle for hard top lock Chrome molding joint cover - front - All models Chrome molding joint cover - either side - All models Rear window glass seal Rear quarter glass seal - driver side Rear quarter glass seal - passenger side Rear hardtop base to body seal Hardtop headliner - Color: off white, tan gray or black Weather strip for quarter glass - horizontal post Weather strip for quarter glass - vertical post Rear hardtop handle space ring
79-2035	Rear hardtop handle protective cap SHEETMETAL - BODY - FRONT SECTION
62-2015 62-2016 62-2018 62-2031L 62-2032 62-2033 62-2034 88-2005L 88-2005R 88-2006L 88-2006R	Front bumper mount cross member - inner Front bumper mount cross member - outer Front nose panel reinforcement - upper Front fender - driver side Front fender - passenger side Front nose panel Headlight well - driver side Headlight well - passenger side Rocker panel - driver side - from chassis #008769 Rocker panel - passenger side - from chassis #008769 Front fender rear panel shield - driver side Front fender rear panel shield - passenger side

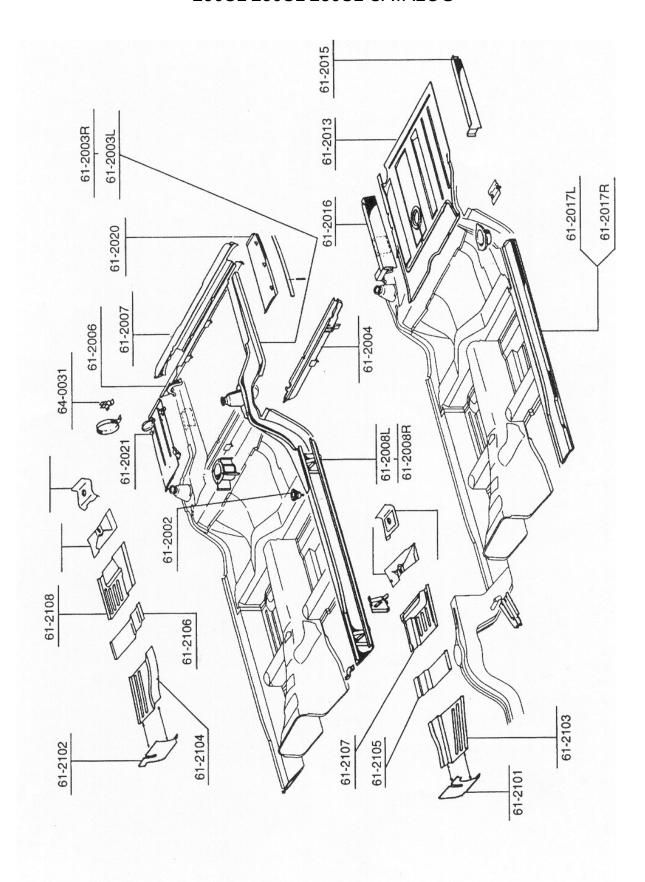
SHEETMETAL - BODY - REAR SECTION

64-2011L	Rear fender - driver side
64-2011R	Rear fender - passenger side
64-2012	Rear inside tail panel
64-2015	Rear outside tail panel



SHEETMETAL - FLOOR / FRAME

61-2003L	Rear frame rail - driver side - includes shock tower
61-2003R	Rear frame rail - passenger side - includes shock tower
61-2008L	Frame rail - outer driver side - includes jack ports
61-2008R	Frame rail - outer passenger side - includes jack port
61-2013	Trunk floor - center
61-2017L	Upper frame rail cap - driver side
61-2017R	Upper frame rail cap - passenger side
61-2020	Trunk floor extension - driver side
61-2021	Trunk floor extension - passenger side
61-2101	Lower fire wall panel - driver side - lower 10"
61-2102	Lower fire wall panel - passenger side - lower 10"
61-2103	Front floor pan - driver side
61-2104	Front floor pan - passenger side
61-2105	Center floor pan - driver side
61-2106	Center floor pan - passenger side
61-2107	Rear floor pan - driver side
61-2108	Rear floor pan - passenger side
62-2037	Front frame support under front floors



78

M	Miller's I	nc. OR	DER FORM			Order By Int	
BILL TO:					Order By Phone 1 (800) 338-7787		
NAMEBUSINESS NAME					International Customers Call 1 (714) 557-0115		
ADDRESSADDRESS					Order By Fax 1 (928) 233-8966		
DAYTIN	ME PHONE ()	ZIP	_ _ _	150	Order By I Miller's Ir 6 W Whisperii Suite 12	nc. ng Wind Dr 0
NAME				for a			
Quantity	Item Number	Description		Color		Unit Price	Total
						Subtotal	
PAYMENT						Sales Tax	
Personal Check (Name, Address & Check number must be imprinted					ed)	Core De-	
(Check must be in U.S. funds on a U.S. Bank only					Shipping		
Credit Card: Visa MasterCard Discover Amex						TOTAL	
(Domestic Billing address must be same as shipping address)						SPECIAL INSTRUCTIONS	
Name on Card Number CSC							
Card NumberExpCSC Signature							
Signatul	IC						

CREDIT CARD AUTHORIZATION FORM

To: Millers Industries Inc.
DBA. MILLER'S INC.
1506 W Whispering Wind Dr.
Suite 120
Phoenix, AZ 85085

I hereby give my authorization for your company to debit my Visa/American Express/Discover/ MasterCard listed below for any telephone/fax/email request for the purchase of any parts related to my orders.

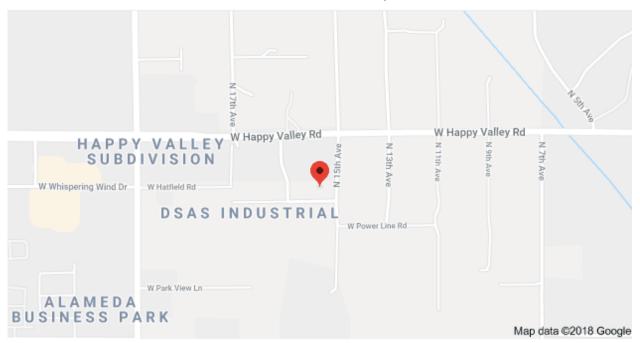
NAME/COMPANY NAME (As it appears on the card)

CURRENT BILLING ADDRESS	
Address:	
Address: State/Province:	ZIP Code:
Country:	
SHIP TO ADDRESS: (Circle here if same as above)	
Address: State/Province:	710 0 1
City State/110vilice	ZII Cout.
Country:	
CREDIT CARD INFORMATION:	
Card Type: Visa/MasterCard/American Express/Discov	ver/Other
Card Number:	
Expiration Date:	
CSC Number: AMEX 4 digit on front side / 3 digit on l	oack side
This Agreement shall remain in effect until rev	voked in writing
Signature:	Date:

This form is required if your order is **NOT** shipped to your billing address

How to Find Us

Miller's Inc in Arizona



1506 W Whispering Wind Dr #120

Phoenix, AZ 85085

Open M-7 8am-5pm



714-557-0115



sales@millermbz.com



928-233-8966

(714) 557-0115



www.millermbz.com